

Apeer

YOU'RE HOME NOW



Close the door and take the day off your shoulders. Whatever life throws at you, it's all fine.

YOU'RE HOME NOW

Apeer

Sleep soundly with our Secured by Design police approved cylinder



YOU'RE HOME NOW



Apeer

Our police-approved, 'secured by design' anti-bump, anti- drill, anti-pick and anti-snap Kitemarked cylinder lock barrels are fitted as standard to every Apeer door. And if that isn't enough to put off even the most determined criminal, our triple glazed, anti-tamper glazing system will.

SECURED by design*



Locking System

Multi-point locking system is fitted as standard to reinforce the concept of safety in your home.



Steel Hinge Bolts
Steel hinge bolts secure the door to the frame on Apeer70 only, protecting against intruders.



Multi-point locking system



Coupling Bar Sidelights are coupled with aluminium bar for greater security, rigidity and stability.



Glazing UnitsApeer70 doors have triple glazed units as standard.



Apeer Traditonal Glazing System Matching timber-effect raised mouldings fitted to the inside of the door and covers our reinforced, fully insulated toughened glazed units.



Yale Locking System 2 rollers, 3 hooks, 2 deadbolts and 1 latch, high security system protects your family from intruders.



Kitemark Cylinder Anti-bump, anti-drill, anti-pick and anti-snap Kitemarked cylinder lock barrels are fitted as standard.

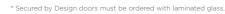


HingesFlag or butt hinges are fitted to Apeer70 doors to allow for adjustment.











YOU'RE HOME NOW





Our low-maintenance, highly robust colour finish is designed to stay looking good year after year, both on the outside and on the inside. Choose the perfect colour for the exterior of your home and match it with the perfect colour for the inside. Plus, for absolute consistency even when the door is open, we carefully colour match every edge.

COLOUR by design



Colour Matching

Our manufacturing process allows us the flexibility to colour match your complete door entrance system, inside and outside. Colour choices are not restricted to white frames, or to a white only finish on the inside. Choose your door colour, match the door frames, rebate, weather deflector and internal finish.



For a bespoke colour finish simply bring along a RAL or BS colour reference.

Standard Colour Range



Steel Blue (Renolit 5150-05-167)



Dark Red (Renolit 3081-05-167)



Rosewood (Cova 49186-011 Piedmont A)





Premium

Colour Range

Mandarin Orange (BS06E51)





Traffic Red (RAL 3020)





(BS12B17)



(BS12E51)



(Cova 49158-011)

(Renolit 3005-05-167)



White (Halo System

Frame Finish)

10 Rustique 2 Smooth

Chartwell Green



Apeer Cream 2

46835-101100)

(Renolit Exofol PX

(Renolit 49246 - 101100) (Renolit 49122-011)





Traffic Purple (RAL 4006)



(RAL 5012)



Halo Foiled White (Halo System 10 Rustique 2 Renolit Exofol PX 02.20.91.000001-116801 Grained Frame Finish)



Dark Green (Renolit 6125-05-167)



Apeer Black 2 (Renolit Exofol MX 49116-101100)



(RAL 6033)



Pale Lilac (BS24C33)



(BS04C33)

Every effort has been made to reproduce the colour of our Apeer doors and the coloured film in the decorative glass designs. However, printing constraints will give rise to some colour deviation. Please note the grain on the GRP Apeer door does not replicate the grain on the farme as it is a PVC foil. The grain and colour on the Oak and Rosewood doors are not an exact match to the Oak and Rosewood PVC frames. Glass designs shown in sidelights may vary depending on sidelight width. Coloured film in glass designs is not an exact match to the door colour.

^{*} Metallic Colours are not available. There is an extra charge for Premium and RAL/BS colours.

Stay snug with double protection from draughts with our double rebate




YOU'RE HOME NOW






Did you know that much like your washing machine or your fridge freezer, your front door can be energy rated too? So, when we created our flagship product the Apeer70, we used the very latest in design and materials to help keep the heat in and the cold out; creating one of the most energy efficient doors available.

A-RATED by design



Double Rebate

Apeer70's double rebate system adds additional draught protection by creating an internal secondary rebated seal.



Triple Glazed*

For better insulation every Apeer70 is equipped with toughened triple glazed units and Apeer44 with double glazed units. Glazed units are also available with Low E glass and can be gas filled to offer improved thermal performance.

*Low E glass is only available in clear.



Choose from either one of our two main formats - Apeer70 and Apeer 44*



YOU'RE HOME NOW



Apeer

Apeer may come in two formats, but the principles behind each remain the same. Whether you choose the 70mm thick, double rebate Apeer70, or the ingenuity of the 44mm thick, single rebate Apeer44, both perform exceptionally well in terms of energy efficiency, security and appearance.

DIFFERENT by design

Apeer 70

70mm of high density polyurethane foam, extra insulating double rebate, GRP inner frame, handmade triple glazed decorative units, double steel hinge bolts Kitemark version available, lifelike grain.

Apeer 44

44mm of high density polyurethane foam, handmade double glazed Q Seal warm edge Super Spacer system, matched timber effect raised mouldings, flush fit, lifelike grain. (Apeer44 doors are not available in the contemporary style.)

*Cutout shows Apeer70 on left and Apeer44 or right. The door codes featured in the brochure refer to Apeer70. For Apeer44 single rebate doo codes change the code prefix to MO instead of AP eg APA1 becomes MOA1









Introducing our range of doors with traditional features and glass elements





APA Apeer 70 Traditional



APA1 LO64



See p72 for fused tile colour options.





APA3 LF549



APA3 FT14Fused tile and sandblasted design. See p72 for fused tile colour options.




APA2 BO510



APA2 B0500



APA2 LO21











APC2 GB Internal Georgian Bar.





APG Apeer 70 Traditional



APG3 BO506

Please note the minimum sidelight width required for this bevel design to fit is 270mm



APG3 FT31

Fused tile and sandblasted design. See p72 for fused tile colour options.







APG Apeer 70 Traditional



APG3 BF502



APG3 FT25

Clear glass in sidelights and toplight. All sidelights are available with a decorative design to match the door glass or with clear/clear or clear/obscure glass. Sidelight design to match FT25 will depend on the sidelight width.





APL Apeer 70 Traditional




APL2 LF517



APL2 BO510

Door shown in Porcelain Blue.





APL Apeer 70 Traditional







APL2 BO508




APL2 BF503



APL2 LO64

Every effort has been made to reproduce the colour of our Apeer doors and the coloured film in the decorative glass designs. However, printing constraints will give rise to some colour deviation. All Apeer/O doors are triple glazed as standard. All Apeer/4 doors are double glazed as standard. Please note the grain on the GRP Apeer door does not replicate the grain on the frames as it is a PVC foil. Glass designs shown in sidelights may vary depending on sidelight width. Coloured film in glass designs is not an exact match to the door colour.



APM Apeer 70 Traditional



APM2 BO500



APM2 LF515





APM Apeer 70 Traditional



APM2 FT14Fused tile and sandblasted design

APM2 LF549







APM2 BO510



APS Apeer 70 Traditional




APS2 BF505



APS2 BF504





APT Apeer 70 Traditional



APT2 BO506*

 * Sidelight design to match B0506 will depend on the sidelight width.



APT2 BF502



APT Apeer 70 Traditional





APT2 LF547



APT2 BO7*

Pic shows clear glass in sidelight. All sidelights are available with a decorative design to match the door glass or with clear/clear or clear/obscure glass.




APT2 FT27

Fused tile and sandblasted design See p72 for fused tile colour options.

Every effort has been made to reproduce the colour of our Apeer doors and the coloured film in the decorative glass designs. However, printing constraints will give rise to some colour deviation. All Apeer70 doors are triple glazed as standard. All Apeer44 doors are double glazed as standard. Please note the grain on the GRP Apeer door does not replicate the grain on the frames as it is a PVC foil.




^{*} Sidelight design to match B07 will depend on the sidelight width.



APY Apeer 70 Traditional




APY2 BO7*



APY2 LF35*

*Sidelight and toplight designs will depend on sidelight + toplight width and may vary from design shown







BF571 Glue chip film design

Lever Handles (Door only inc. frame)

Width

720mm - 1088mm

Height

Stepped Threshold: 2007 - 2247mm MDS25/80 Threshold: 2008 - 2248mm Low PVC Threshold: 2019 - 2259mm Full PVC Threshold: 2035 - 2275mm

AV2 Lock (Door only inc. frame)

Width

722mm - 1088mm

Height

Stepped Threshold: 2017 - 2247mm MDS25/80 Threshold: 2018 - 2248mm Low PVC Threshold: 2029 - 2259mm Full PVC Threshold: 2045 - 2275mm

Check Doorbuilder technical manual or website for full size details.



Winkhaus Locking System (AV2 Heritage)

Contemporary pull handles and escutcheon plate are fitted with the Winkhaus AV2 Heritage locking system. APP4 doors can also be fitted with traditional lever lever handles and locking system.

AV2 Heritage lock is not available with split spindle.

Letterboxes can be fitted to APP4 doors to the lower section of the door as standard.



APP4 SB15Sandblasted design with clear circles.



APP4
House number sandblasted in top pane only.



APP4 FT50Fused tile only design.



APP4 BF571Glue chip film design; see pic.



Every effort has been made to reproduce the colour of our Apeer doors and the coloured film in the decorative glass designs. However, printing constraints will give rise to some colour deviation. All Apeer/O doors are triple glazed as standard. All Apeer/40 doors are double glazed as standard. Please note the grain on the GRP Apeer door does not replicate the grain on the frames as it is a PVC foil. Please refer to our Doorbuilder technical manual or website for full sizing details. There are restrictions on door style, lock and handle. Door sizes also depend on sidelight and toplight combinations. Glass designs shown in sidelights may vary depending on sidelight width. Coloured film in glass designs is not an exact match to the door colour.



Stable Doors

The Stable Door has all the security and style of a high quality double rebate Apeer70 door, but with a rustic look that's perfect for both contemporary and classic houses.



APG4 FT48
Fused tile and sandblasted design.
See p72 for fused tile colour options.





Stable Doors

The Stable Door has all the security and style of a high quality double rebate Apeer70 door, but with a rustic look that's perfect for both contemporary and classic houses.





APY4 B0500Detail of stable door





Stepped Threshold (25mm)

Max frame 986 x 2247 sash 900 x 2187 Min frame 806 x 2007 sash 720 x 1947

Mobility Threshold (15mm)


Max frame 986 x 2250 sash 900 x 2187 Min frame 806 x 2010 sash 720 x 1947

Full uPVC Frame Threshold Max frame 986 x 2273

Max frame 986 x 2273 sash 900 x 2187 Min frame 806 x 2033 sash 720 x 1947

Low uPVC FrameThreshold

Max frame 986 x 2257 sash 900 x 2187 Min frame 806 x 2017 sash 720 x 1947



 $^{^{\}ast}$ Hinge bolts are not available on stable doors.

Every effort has been made to reproduce the colour of our Apeer doors and the coloured film in the decorative glass designs. However, printing constraints will give rise to some colour deviation. All Apeer70 doors are triple glazed as standard. All Apeer44 doors are double glazed as standard. Please note the grain on the GRP Apeer door does not replicate the grain on the frames as it is a PVC foil. Glass designs shown in sidelights may vary depending on sidelight width. Coloured film in glass designs is not an exact match to the door colour.



French-Style Double Doors

These striking French-Style Double Doors have all the security, energy efficiency and style of an Apeer70 door, only twice over. With a double rebate and the option of triple glazed units, you can create the perfect double doors for your home.





APA1

Stepped Threshold Max frame 1892w x 2247h

sash 900 x 2187 Min frame 1532w x 2007h sash 720 x 1947

Full uPVC Frame Threshold

Max frame 1892w x 2273h sash 900 x 2187 Min frame 1532w x 2033h sash 720 x 1947

Low uPVC Frame Threshold

Max frame 1892w x 2257h sash 900 x 2187 Min frame 1532w x 2017h sash 720 x 1947

Check manual for APP4 double door sizes.

Double doors are available with any Apeer70 door style.

Double doors open inward only.







Introducing our contemporary door styles with a range of glass designs and stainless steel furniture





Door: APTS2 Glass: RG45 Tahoe Blue



Door: APTS2 Glass: RG46 Elegance



Door: APTS2 Glass: RG47 Abstract



Door: APTS4 Glass: SB27



Door: APTS4 Glass: RG20 Tahoe Black



^{*} Please note there are restrictions on the sidelight options available for RG glass, see page 73 for more details. All APTS doors available with contemporary handles or traditional lever handles.



Door: APTS10 Glass: SB16

52



Door: APTS26 Glass: RG53 Symphony Letterbox not available on this style.



Door: APTS33 Glass: Satin Letterbox not available on this style.



Door: APTS13 Glass: SB18



Door: APTS24 Glass: FT55

Every effort has been made to reproduce the colour of our Apeer doors and the coloured film in the decorative glass designs. However, printing constraints will give rise to some colour deviation. All Apeer70 doors are triple glazed as standard. All Apeer44 doors are double glazed as standard. Please note the grain on the GRP Apeer door does not replicate the grain on the frames as it is a PVC foil. Glass designs shown in sidelights may vary depending on sidelight width. Coloured film in glass designs is not an exact match to the door colour.





Door: APTS35 Glass: FT43



Door: APTS11 Glass: SB20

^{*} Please note there are restrictions on the sidelight options available for RG glass, see page 73 for more details. All APTS doors available with contemporary handles or traditional lever handles.







Glass: SB27



Door: APTS5 Glass: FT45



Door: APTS32 Glass: RG23 Murano Blue





Door: APTS19 Glass: RG17 Prairie



Door: APTS14 Glass: RG55 Matrix Letterbox not available on this style.



Door: APTS33 Glass: SB27 Letterbox not available on this style.





Door: APTS17 Glass: Clear



Door: APTS16 Glass: RG21 Reflections

^{*} Please note there are restrictions on the sidelight options available for RG glass, see page 73 for more details. All APTS doors available with contemporary handles or traditional lever handles.









Door: APTS29 Glass: RG56 Tahoe Blue Letterbox not available on this style.



Door: APTS6 Glass: FT50 No sandblast.



Door: APTS6 Glass: RG18 Prairie



Door: APTS6 Glass: RG35 Reflections

^{*} Please note there are restrictions on the sidelight options available for RG glass, see page 73 for more details. All APTS doors available with contemporary handles or traditional lever handles.



Door: APTS34 Glass: SB27



Door: APTS31 Glass: Satin



Door: APTS21 Glass: Diamond Lead Letterbox not available on this style. Size of diamond: 100 x 150mm.



Door: APTS20 Glass: RG1 Simplicity



Door: APTS19 Glass: RG34 Abstract





Door: APTS23 Glass: RG61 Abstract



Door: APTS22 Glass: RG62 Reflections

^{*} Please note there are restrictions on the sidelight options available for RG glass, see page 73 for more details. All APTS doors available with contemporary handles or traditional lever handles.



Door: APTS14* Glass: RG53 Symphony



Door: APTS25 Glass: RG23 Murano Black



Door: APTS33* Glass: RG20 Tahoe Black



Tahoe BlackTahoe glass fused tile with a stainless steel surround.
See P72 for colour options.





Door: APTS26 Glass: RG54 Linear



Door: APTS30 Glass: RG34 Abstract



Door: APTS28 Glass: RG20 Tahoe Purple



Door: APTS0



Door: APTS34
Glass: RG45 Tahoe Green

^{*} Please note there are restrictions on the sidelight options available for RG glass, see page 73 for more details. All APTS doors available with contemporary handles or traditional lever handles.



APEER 70 THE MODO COLLECTION



The Modo collection has all the security, durability and energy efficiency you've come to expect from an Apeer door.



Steel Glazing Trims
Not only do the steel
glazing trims give a
contemporary look on
both sides of the door,
they're also an added
security feature.





AMD9

AMD10

AMD11

AMD12







AMD9 ST61 in door; SB27 sandblast with clear border in sidelights and toplight.

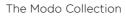


AMD4 FT66



AMD5 SB32 in door; SB27 sandblast with clear border in sidelights and toplight. SB32 glass design - clear leaves on a sandblasted background.









AMD8 FT72







AMD7 FT70

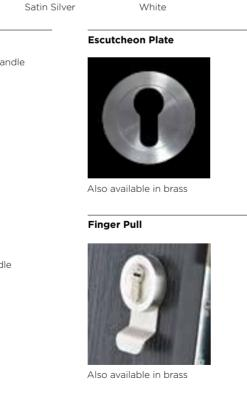
Door Accessories

To complement our Apeer doors, we offer a range of high quality door furniture and door hardware. All door accessories are covered by a four-year surface finish guarantee.

Classic Lever Handles (also available with split handle) Chrome Black Gold Satin Silver White Antique Black Bronze







Urn Knocker (Also available with spyhole) Slimline Urn Knocker Bronze Chrome Satin Black Bronze Chrome Gold Antique Black Silver Black Silver Scroll Knocker **Contemporary Knocker** Antique Black Gold Satin White Bronze Chrome Antique Black Bronze Chrome Gold Satin Black Black Silver Lionshead Numerals Available in: Antique Black Black Bronze Chrome Gold Satin Silver White Antique Black Satin Silver White Black Bronze Chrome Gold Letterbox Chrome Bronze







Apeer70 Flag Hinge

fitted with flag hinges.

Colour options available.

Butt hinges also available in gold, white and brown.

Apeer70 doors are

Satin Silver









Apeer44 Butt Hinges

Spyhole

Apeer44 doors are fitted with butt hinges. Colour options available



71

In order to ensure the best quality accessories are used on Apeer doors, New World reserves the right to replace any of the above options as required. Hardware comes with manufacturer's warranty.

In order to ensure the best quality accessories are used on Apeer doors, New World reserves the right to replace any of the above options as required. Hardware comes with manufacturer's warranty.

Glass Options

With our Murano and Tahoe (RG Codes) glass designs you can co-ordinate the colour of the decorative glass to complement your choice of door colour.

Murano

Tahoe



















Black

Backing Glass Options

All of the door designs (except RG glass codes) featured throughout the brochure can be backed with a range of obscure glass to suit all requirements for energy efficiency, safety and privacy. This is our standard range but we can offer more styles upon request. Please note there may be an additional charge for non standard obscure glass patterns. There is no choice of backing glass for any of the RG glass code designs shown.



Stippolyte or equivalent



Cotswold or equivalent

72



Contour or equivalent





Please note colour changes must

















Fused Tile (FT Codes) Colour Options

be specified on the order form.









All decorative glass designs shown in doors with

Sidelights and Toplights

Clear on Clear

Gluechip

Dorchester, Elegance, Linear, Matrix, Prairie, Reflections, Royale, Simplicity, Symphony and Tahoe.



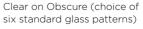














Sandblasted with Clear Border (SB27)

73

Whilst care is taken to ensure that this brochure is as up-to-date and accurate as possible, no responsibility can be taken by New World for any errors or omissions contained herein. In order to meet customer demand New World reserves the right to change the supplier of patterned glass without prior notice.

^{*} Please note: The fused tiles in Murano and Tahoe glass designs are not an exact match to the door colour

Dimensions

Please refer to our Doorbuilder technical manual or website for full sizing details. There are restrictions depending on door style, lock and handle. Door sizes also depend on sidelight and toplight combinations.

Apeer70 Traditional



Lever Handles (Door only inc. frame) Width

808mm - 988mm

Height

Stepped Threshold: 2007mm - 2247mm MDS25/80 Threshold: 2008mm - 2248mm Low PVC Threshold: 2019mm - 2259mm Full PVC Threshold: 2035mm - 2275mm

Apeer70 Contemporary



Lever Handles (Door only inc. frame)

Width

*702mm - *1088mm

*Minimum and maximum width only available on certain styles

Height

Stepped Threshold: **1775mm - 2247mm MDS25/80 Threshold: **1776mm - 2248mm Low PVC Threshold: **1787mm - 2259mm Full PVC Threshold: **1803mm - 2275mm

**Minimum height only available on certain styles



AV2 Lock (Door only inc. frame)

Escutheon plate only. Bar handles only available on APP1, APP2, APY1 + APY2.

Width

812mm - 988mm

Height

Stepped Threshold: 2017mm - 2247mm MDS25/80 Threshold: 2018mm - 2248mm Low PVC Threshold: 2029mm - 2259mm Full PVC Threshold: 2045mm - 2275mm

Check Doorbuilder technical manual or website for full size details.



AV2 Lock (Door only inc. frame)

*706mm - *1088mm

*Minimum and maximum width only available on certain styles and is restricted by type of

Height

Stepped Threshold: 2017mm - 2247mm MDS25/80 Threshold: 2018mm - 2248mm Low PVC Threshold: 2029mm - 2259mm Full PVC Threshold: 2045mm - 2275mm

Please note letterboxes are restricted on certain heights on Apeer70 Contemporary styles

Check Doorbuilder technical manual or website for full size details.

Apeer70 The Modo Collection



Lever Handles (Door only inc. frame)

Width

*722mm - 1088mm

*Minimum and maximum width only available on certain styles

Height

Stepped Threshold: **1929mm - 2247mm MDS25/80 Threshold: **1930mm - 2248mm Low PVC Threshold: **1941mm - 2259mm Full PVC Threshold: **1957mm - 2275mm

**Minimum height only available on certain styles

AV2 Lock (Door only inc. frame)

Width

*778mm - 1088mm

*Minimum width only available on certain styles and is restricted by type of contemporary handle

Height

Stepped Threshold: 2017mm - 2247mm MDS25/80 Threshold: 2018mm - 2248mm Low PVC Threshold: 2029mm - 2259mm Full PVC Threshold: 2045mm - 2275mm

Check Doorbuilder technical manual or website for full size details.

Apeer44 Traditional



Lever Handles (Door only inc. frame)

Width

793mm - 1013mm

Height

MDS25/80 Threshold: 2006mm - 2263mm Low PVC Threshold: 2027mm - 2284mm Full PVC Threshold: 2043mm - 2300mm



AV2 Lock (Door only inc. frame)

Escutheon plate only. Bar handles only available on MOP1, MOP2, MOY1 + MOY2.

Width

797mm - 1013mm

Height

MDS25/80 Threshold: 2006mm - 2263mm Low PVC Threshold: 2027mm - 2284mm Full PVC Threshold: 2043mm - 2300mm

Contemporary styles are not available in Apeer44 single rebate

Whilst care is taken to ensure that this brochure is as up-to-date and accurate as possible, no responsibility can be taken by New World for any errors or omissions contained herein. In order to meet customer demand New World reserves the right to change the supplier of patterned glass without prior notice.

Apeer 70



Stepped Aluminium Threshold (25mm)

Distance from bottom of door leaf to bottom of threshold 18mm



Mobility Access Threshold MDS80/2 (15mm)

Distance from bottom of door leaf to bottom of threshold 18mm



Wheelchair Access Threshold MDS25/5/2 (15mm)

Distance from bottom of door leaf to bottom of threshold 18mm



uPVC Full Frame Threshold Distance from bottom of door

leaf to bottom of

threshold 43mm



uPVC Low Frame Threshold

Distance from bottom of door leaf to bottom of threshold 27mm

Apeer44



Mobility Access Threshold MDS80/2 (15mm)

Distance from bottom of door leaf to bottom of threshold 18mm

76



Wheelchair Access Threshold MDS25/5/2 (15mm)

Distance from bottom of door leaf to bottom of threshold 18mm



uPVC Full Frame Threshold Distance from

bottom of door leaf to bottom of threshold 56mm



uPVC Low Frame Threshold

Distance from bottom of door leaf to bottom of threshold 42mm

Panel Sizes

Half Panel Sizing

Apeer70 - APHP1 Apeer44 - MOHP1



Min width - 593mm Min height - 702mm Max width - 900mm Max height - 1000mm

Quarter Panel Sizing

Apeer70 - APQP1 Apeer44 - MOQP1



Min width - 275mm Min height - 702mm Max width - 550mm Max height - 915mm

Flat Panel Sizing

Apeer70 - APFE Apeer44 - MOFE



Max width - 450mm Max height - 900mm

77

Coupling Bar

All Apeer door and sidelight photos in this brochure are shown with coupling bar.

They are also available as a fully welded option. Carriage surcharge may be applicable.

Please note all doorsets over 1500mm must be coupled for greater rigidity, stability and durability.

Installation

Apeer doors should only be fitted by approved

installers. To find your nearest installer please

email your enquiry through our website with

your address. www.nwd.uk.com

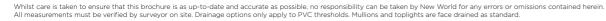


Further Technical Information

our Door Builder software.







Whilst care is taken to ensure that this brochure is as up-to-date and accurate as possible, no responsibility can be taken by New World for any errors or omissions contained herein.

Traditional Door Styles

Available in Apeer70 double rebate (AP) and Apeer44 single rebate (MO).







APM / MOM

APL / MOL

78



APT / MOT



APG / MOG

APS / MOS

APP4 / MOP4





APTS4

Contemporary Door Styles

Only available as Apeer70 double rebate.



APTS17



APTS18



APTS30



APTS6



APTS10



APTS11



APTS13



APTS14









APTS23



APTS25



79



APTS31

APTS32



APTS33



APTS35





All traditional styles are available as solid doors with no glass.